

Advances in Metastatic / Secondary cancer

Dr Miriam O'Connor

Consultant Medical Oncologist

University Hospital Waterford

June 2nd 2021

Outline of the talk

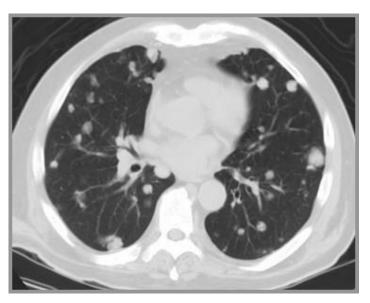
- Definition & Some facts
- How we devise a treatment plan
- Advances how do they happen?
- New advances on available therapies
 - palliative care, surgery, radiation, ONCOLOGY
- Are there drawbacks to any of these advances?
- What else can YOU do?
- Q&A



What is metastatic / secondary cancer?

- Metastatic cancer is when cancer cells spread from a primary site to a different part of the body
- Metastatic cancers, down the microscope, are the same type of cancer as the primary site
 - Cancer cells can spread from kidney (primary site) to the lung (metastatic kidney cancer)
- Other names:
 - Advanced cancer
 - Stage IV cancer





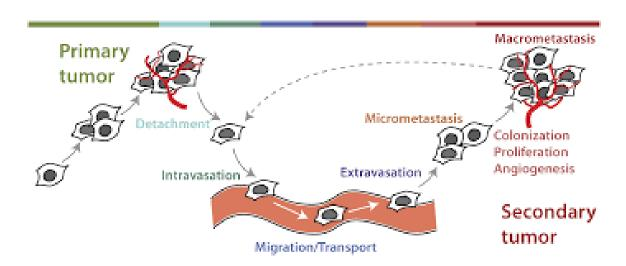
Difficult / Uncomfortable / Upsetting Facts

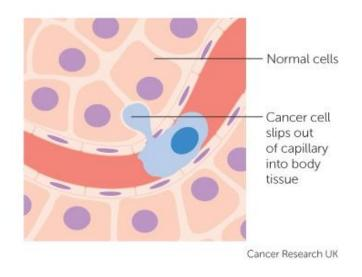
- Metastatic cancer is a frightening, difficult, challenging diagnosis / journey
- Sometimes it happens after a prior diagnosis of cancer / sometimes it's the first presentation of the cancer
- Sometimes it spreads to one part of one organ but often it's found to have to multiple places (one area in the liver v affecting multiple bones v multiple organs)
- In some cases, treatment can remove it
- In many cases, treatment can control it
- In many cases, it is incurable (one <u>lives</u> with it)



How does it happen / How does it spread?

- Dr Google: Metastatic cancer: 74 million results (0.48 seconds)
- Via the blood or the lymphatic system





Avoiding the normal repair / warning mechanisms in the body (escape detection)

Diagnosis, Stage, Devising a treatment plan (MDT)

Diagnosis

Tests: biopsy, scans, assess main organs

Stage

Treatment planning*

This process takes time



*MDT = Multidisciplinary Team Meetings: Surgeon / Radiation Oncologist / Medical Oncologist / Pathologist / Radiologist / Specialist Nurses / Palliative Care Specialist / MDT Coordinator / Surgical and medical team members

Advances in treatments for Metastatic Cancer









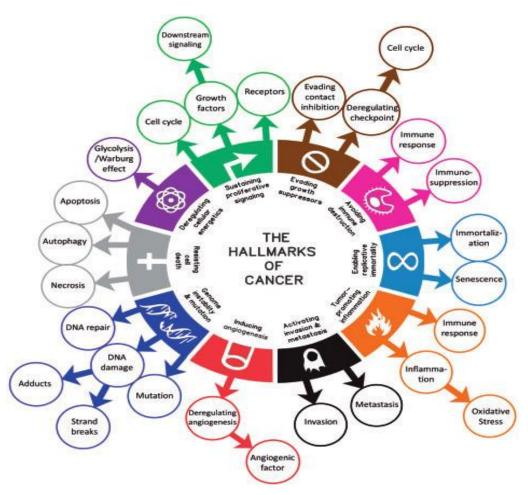




How do advances happen? (Using process of drug development as an example)

- Problem: Advanced cancer
- Identify possible solution and assess it in a clinical trial
- Clinical trial process: "bench to clinic"
 - Lab studies the science behind the possible solution





How do advances happen?



- Problem: Advanced cancer New Drug
 - Testing in people identify the effective & safe dose and it's side effects?
 - Testing in specific cancers is it better than the current standard drug?
 - Licence FDA EMA if proven to be better (more effective) / safer than current standard therapy
 - Becomes available once it's licenced AND funded

- This takes time we (and you) need to know will it work & what side effects might it cause
- What then?
 - Keep improving / as "resistance" arises develop new drugs

Clinical Trials / Studies


- Current available therapies have been proven in clinical trials
- New studies provide early access to potential new treatments / combinations of therapies
- Not experiments



Paperwork, time consuming, dot the "i's"and cross the "t's"......
 Your safety is paramount

What Advances are being made?







Palliative Care in Metastatic Cancer

Immediate responses when suggested:

Fear



You're giving up on me, I want another opinion

Isn't that for people who are dying?



Proof of Principle for Early Palliative Care

The NEW ENGLAND JOURNAL of MEDICINE

ORIGINAL ARTICLE

Early Palliative Care for Patients with Metastatic Non–Small-Cell Lung Cancer

Jennifer S. Temel, M.D., Joseph A. Greer, Ph.D., Alona Muzikansky, M.A., Emily R. Gallagher, R.N., Sonal Admane, M.B., B.S., M.P.H., Vicki A. Jackson, M.D., M.P.H., Constance M. Dahlin, A.P.N., Craig D. Blinderman, M.D., Juliet Jacobsen, M.D., William F. Pirl, M.D., M.P.H., J. Andrew Billings, M.D., and Thomas J. Lynch, M.D.

Temel, NEJM, 2010

- We suggest / recommend involvement of palliative care because we are aware that
 - it is so much more than "care of someone who is dying"

Palliative Care & Metastatic Cancer

- studies have shown that it <u>improves survival</u> in patients with advanced cancer
- having this team involved in your care will improve cancer related symptoms

If involvement with palliative are is offered – take up the offered



Advances in Surgical treatments in Metastatic Cancer

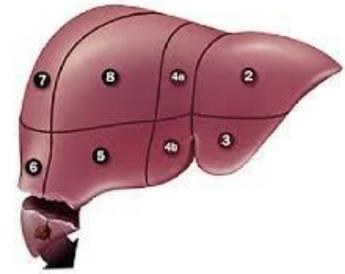
- I am not a surgeon / surgical oncologist
- I work with surgeons & surgical oncologists in Waterford, other cancer centres in Ireland and internationally

- Types of surgery: laparoscopic (shorter hospital stay & recovery)
- Indications: specific area (bone fracture / spinal surgery)
- Timing of surgery in metastatic cancer:
 - Drug therapy for a period of time & reassess (& rediscuss at MD)

Surgical advances in Stage IV cancer











Orthopedic Surgical in Metastatic cancer





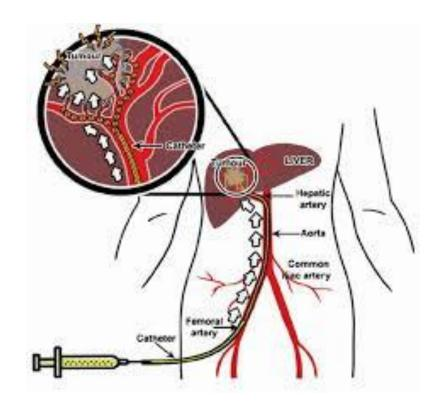




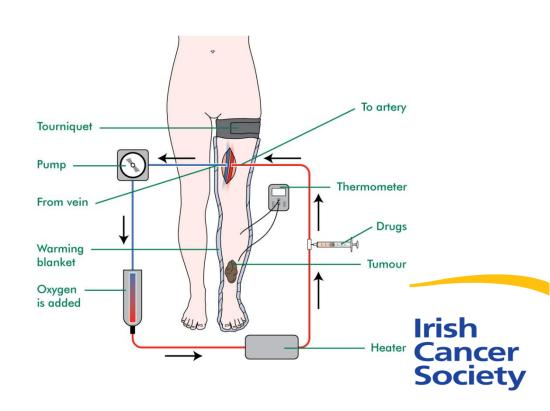


Other localized therapies in Metastatic Cancer

TACE
Transarterial chemoembolization



Isolated limb perfusion



Advances in Radiation Therapy

- I am not a radiation oncologist / specialist in radiation therapy
- I work within a team that includes radiation oncologists in Waterford, nationally & internationally

Advances

- Types of radiation therapy: Better targeting of tumour
- Duration of radiation: Shorter durations (less side effects)
- Repeat radiation: feasible pending the part of the body involved
- Looking to achieve: Improve it's effectiveness, Reduce complications / side effects

Advances in Radiation Oncology - Available?

- 3D conformal radiation therapy
- IMRT: intensity-modulated radiation therapy
- Stereotactic radiation therapy
- Brachytherapy
- (Regular / standard / old-style radiation therapy remains the best therapy in many situations)
- YES available multidisciplinary team working, discussion, planning

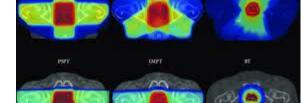
Radiation Therapy in Metastatic Cancer

Cyber knife / Gamma knife (deliver stereotactic radiosurgery)



Radiation planning / simulation



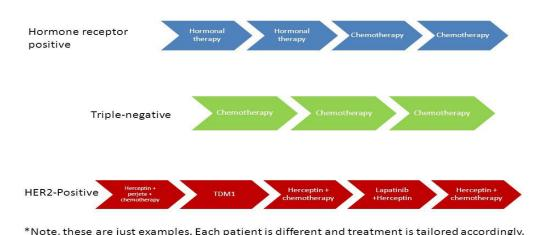




IMRT

Oncology Treatment in Metastatic Cancer "Lines" of Therapy 1st line – 2nd line – 3rd line – 4th line and so on

Treatment



Slide courtesy of Nancy Lin





Oncology Advances in Metastatic Cancer "Identify the driver / target" Develop the anti-driver







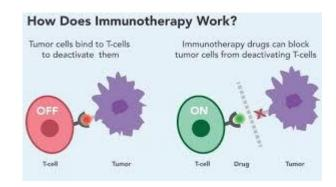


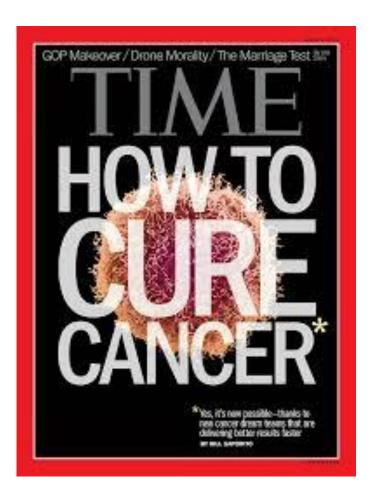
Drug development: Identify the target / driver

- Target oestrogen / testosterone: Endocrine therapy (Breast & Prostate cancer)
- Target fast growing cells: Chemotherapy
- Target proteins / vessels delivering blood to tumour: HER2, EGFR, VEGF
- Target small molecules driving cancer growth: TKI's
- Target / boost immune system: Immunotherapy
- Target specific mutated genes involved in some tumours: PARPi
- Progress new individual drugs / using drugs in combinations











Metastatic Melanoma

- Drug combinations
 - BRAF V600 mutation: Dabrafenib (BRAF inhibitor) & Trametinib (MEK inhibitor)

- Ipilimumab & Nivolumab (immune checkpoint inhibitors)



Metastatic Kidney Cancer

- Drug therapy reduces the need for kidney cancer surgery
 - Sunitinib alone as effective as surgery followed by sunitinib
- Combination of drug therapies
 - Immunotherapy & TKI
 - Pembrolizumab & Lenvatinib
 - Avelumab & Axitinib
 - Immunotherapy combinations
 - Ipilimumab & Nivolumab



Metastatic Breast Cancer

- Triple negative:
 - Immunotherapy & Chemotherapy: Atezolizumab & Nab-Paclitaxel
 - Antibody-drug conjugate: Sacituzumab
- HER2 positive:
 - Trastuzumab deruxtecan
- Oestrogen positive:
 - CDK inhibitors with anti-oestrogen therapy
 - PIK3CA mutation Alpelisib

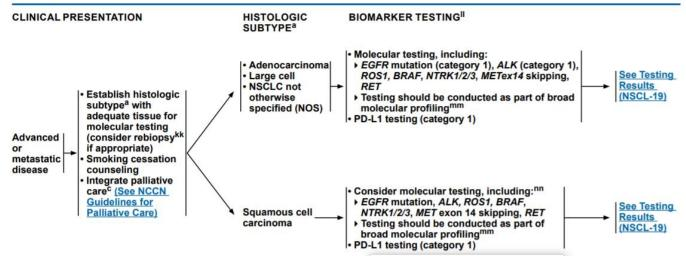


Metastatic Lung Cancer



NCCN Guidelines Version 4.2021 Non-Small Cell Lung Cancer

NCCN Guidelines Index
Table of Contents
Discussion



NCCN Guidelines Version 4.2021 Non-Small Cell Lung Cancer

TESTING RESULTSkk,ll

Sensitizing EGFR mutation positive	NSCL-20
ALK rearrangement positive	NSCL-23
ROS1 rearrangement positive	NSCL-26
BRAF V600E mutation positive	NSCL-27
NTRK1/2/3 gene fusion positive	NSCL-28
METex14 skipping mutation positive	NSCL-29
RET rearrangement positive	NSCL-30
PD-L1 ≥50% and negative for actionable molecular markers above	NSCL-31
PD-L1 ≥1%–49% and negative for actionable molecular markers above	NSCL-32
PD-L1 <1% and negative for actionable molecular markers above	NSCL-33



Are there drawbacks with these advances?

Yes

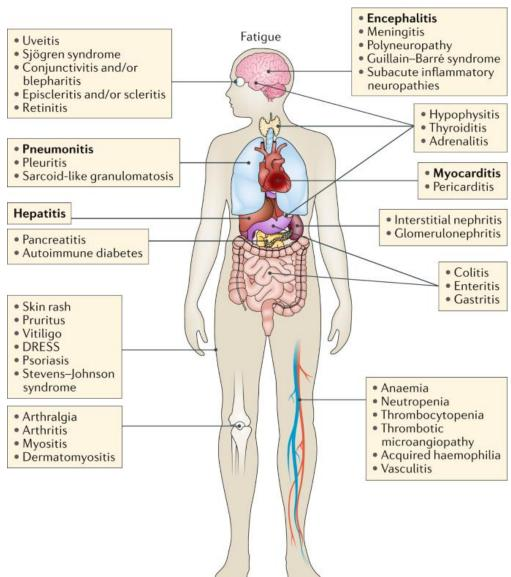
Side effects

New issues

What if it doesn't work / Stops working?



Immunotherapy Side Effects





How do we manage Immunotherapy Side Effects

- Being aware of them
- Educating YOU on what to watch for
- Educating our teams on what to watch for
- Specialist nurses
- Involve other specialities: endocrinologists, cardiologists, gastroenterologists, neurologists, hepatologists, dermatologists

What else? New Issue with Immunotherapy

 Chemo – scans show improvement (shrinkage), stable (no change) or progression (growth)

Immunotherapy

- Experience / Multidisciplinary meetings: radiology & oncology expertise
 - Delayed response
 - Pseudo-progression (initial growth followed by shrinkage)



What happens when the treatment doesn't work or has a lot of side effects?





NOT WORKING = Cancer is growing (where we know it is or in new area)

- We stop the current treatment
- What's the next treatment?
 - How effective is it (in use or in clinical study)? Has it side effects?
 - Give time to consider the information

- What if the treatment is causing a lot of side effects
 - Alter the treatment (dose / schedule)
 - Treatment break



Clinical Trials

Current available therapies have been proven in clinical trials

Access to new treatments / combinations of therapies

Not experiments



 Paperwork, time consuming, dot the "i's" and cross the "t's"....... Your safety is paramount



Advise when facing Metastatic Cancer

- Inform yourself with accurate information
 - Dr. Google is useful for general information but it's hard to find YOU

- It's a rollercoaster of a journey and you need teams of people
 - Family, friends
 - Medical team (Docs, Nurses, Hospital & Non-hospital based)
 - Be patient with the team as they develop the best plan for your situation



Oncologists have teams as well

- MDT within our own cancer centre
- ISMO: Irish Society Medical Oncology
- ESMO: European Society Medical Oncology
- ASCO: American Society Medical Oncology
- CTI: Cancer Trials Ireland
- International Trial Groups: BIG / EORTC / ETOP / NSABP / ANZGOG

The Future

The work continues

 We (medics, nurses, pharmacists along with national and international colleagues) continue to make advances and bring them to you as safely & as quickly as we can



Thank you and I'll finish the talk with these pictures (can you spot the differences?)





